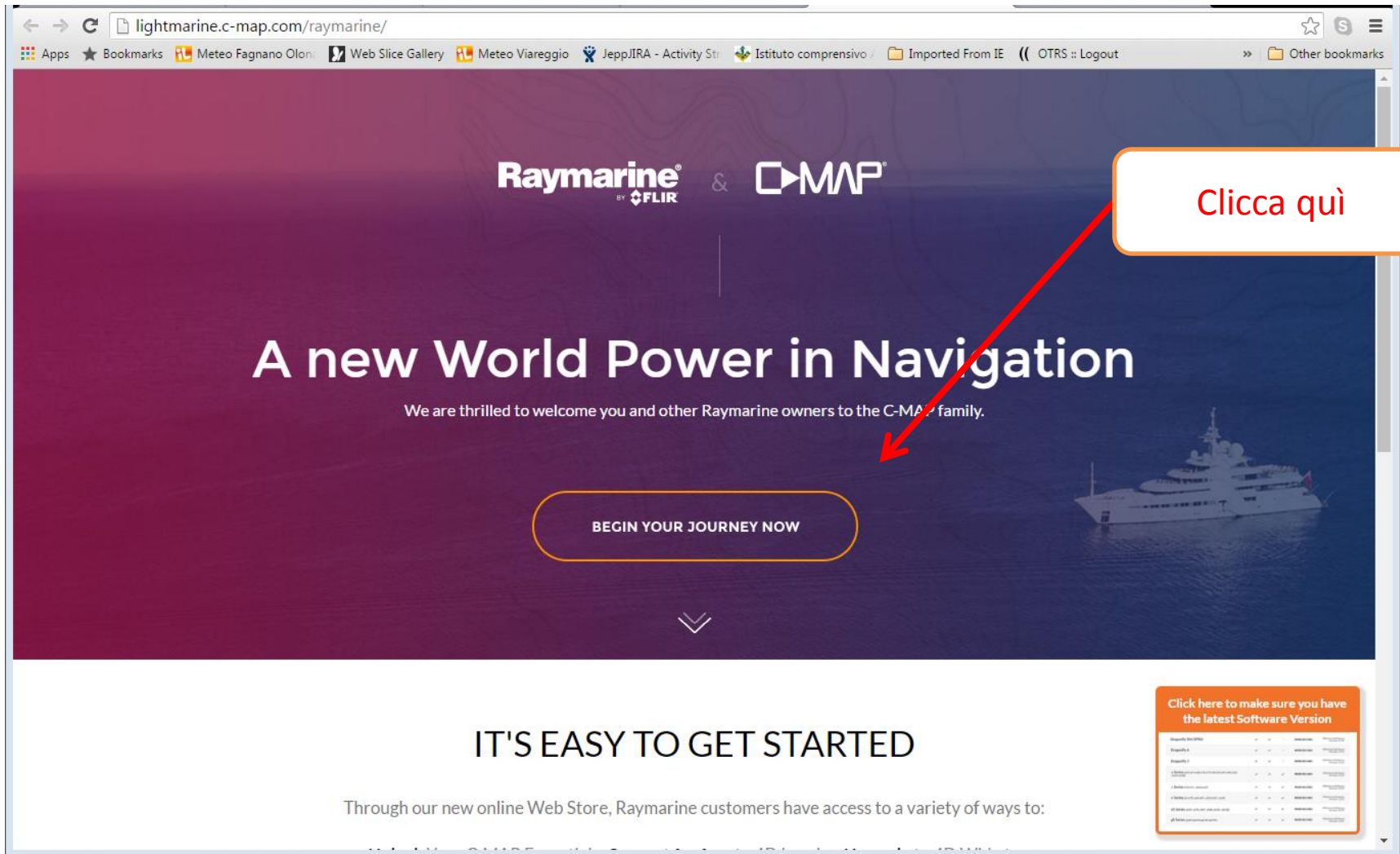


Come fare per sbloccare una carta
Essential e/o altre opzioni di
cartografia

Vai al sito

<http://lightmarine.c-map.com/raymarine/>



The screenshot shows the Raymarine website. The browser's address bar displays lightmarine.c-map.com/raymarine/. The website header features the Raymarine logo (with 'BY FLIR' underneath) and the C-MAP logo. The main heading reads 'A new World Power in Navigation', followed by the subtext 'We are thrilled to welcome you and other Raymarine owners to the C-MAP family.' A large orange button with the text 'BEGIN YOUR JOURNEY NOW' is centered on the page. A red arrow points from a white callout box containing the text 'Clicca qui' to this button. Below the main banner, the text 'IT'S EASY TO GET STARTED' is displayed, followed by the sentence 'Through our new online Web Store, Raymarine customers have access to a variety of ways to:'. In the bottom right corner, there is a small orange box with the text 'Click here to make sure you have the latest Software Version' and a table of software versions.

Raymarine® BY FLIR & C-MAP®

A new World Power in Navigation

We are thrilled to welcome you and other Raymarine owners to the C-MAP family.

[BEGIN YOUR JOURNEY NOW](#)

IT'S EASY TO GET STARTED

Through our new online Web Store, Raymarine customers have access to a variety of ways to:

Click here to make sure you have the latest Software Version

Software Version	Release Date	Download Link
Raymarine 1.0.0	2014-01-01	Download
Raymarine 1.1.0	2014-02-01	Download
Raymarine 1.2.0	2014-03-01	Download
Raymarine 1.3.0	2014-04-01	Download
Raymarine 1.4.0	2014-05-01	Download
Raymarine 1.5.0	2014-06-01	Download
Raymarine 1.6.0	2014-07-01	Download
Raymarine 1.7.0	2014-08-01	Download
Raymarine 1.8.0	2014-09-01	Download
Raymarine 1.9.0	2014-10-01	Download
Raymarine 2.0.0	2014-11-01	Download

Passo 1: registrarsi

The screenshot shows the C-MAP website interface. On the left, there are filters for Country (Italy), Map (C-MAP 4D), and Price Class (Local and Wide). Below these is a search bar and a table of map codes and descriptions. The main area displays a world map with various regions highlighted in green and orange. A dropdown menu is open for 'LOGIN or REGISTER', showing options: Update, Upgrade, Unlock 4D MAX+, Unlock VAD, and Raymarine Essentials. A red arrow points from a text box to the 'Raymarine Essentials' option.

Country: Italy
Select your map: C-MAP 4D
Select price class: ☒ Local ☒ Wide

Search: Search for Marinas, Ports, Cartridges Search

Code	Description
AF-D003.36	ANTARCTICA
AF-D209.36	SOUTH - EAST AFRICA
AF-D210.36	NORTH - WEST AFRICA
AF-D211.36	ANGOLA COASTS
AF-D213.36	SAO TOME & PRINCIPE ISLANDS
AF-D214.36	CAPO VERDE AND GUINEA BISSAU
AF-D215.36	BOSLUISSBAI TO ALEXANDER BAY
AF-D216.36	DIGGINGS TO DURBAN
AF-D217.36	PORT SHEPSTONE TO BEIRA
AF-D218.36	MOZAMBIQUE CHANNEL AND MADAGASCAR
AF-D219.36	MAURITIUS AND REUNION ISLANDS
AF-D220.36	PEMBA TO MOGADISHU
AN-D009.36	KYONGSONG MAN TO SAMARGA
AN-D013.36	KAMCHATKA PENINSULA AND KURIL ISLANDS
AN-D050.36	ASIAN NORTH CONTINENTAL
AN-D204.36	JAPAN, AND NORTH AND SOUTH KOREA
AN-D240.36	KOREAN PENINSULA EAST

LOGIN or REGISTER Coverage Shopping Cart (0)

- Update
- Upgrade
- Unlock 4D MAX+
- Unlock VAD
- Raymarine Essentials

Cliccare qui e poi selezionare Raymarine Essentials

Passo 1: registrarsi

Create a New Account

Use the form below to create a new account.

Country
-- Select --

Email address

Password

Confirm Password

☐ I have read and agree to Jeppesen [Terms and Licences](#)

facebook
Sign up through Facebook →

We will never post anything without permission

C-MAP

Copyright © 2016 C-Map All rights reserved. [Privacy Policy](#) | [Terms of Use](#) | [Customer Support](#)

[Public4Customers] b: 8/2/2016 | v: 2.52.6058.30115 | n: CLOUDDPSWEB02

Inserire indirizzo e-mail e password

Per ultimo clicca qui

Passo 2: premi il tasto verde

The screenshot shows the C-MAP web store interface. The browser address bar displays `store.c-map.com/en/Product`. The page header includes the C-MAP logo, the user email `ANDREA.BELLUOMINI@C-MAP.COM`, and links for `Coverage` and `Shopping Cart (0)`. A left sidebar contains links for `Your Account`, `Your Maps`, `Your Transactions`, `Your Devices`, and `Log Off`. The main content area features a table with product information:

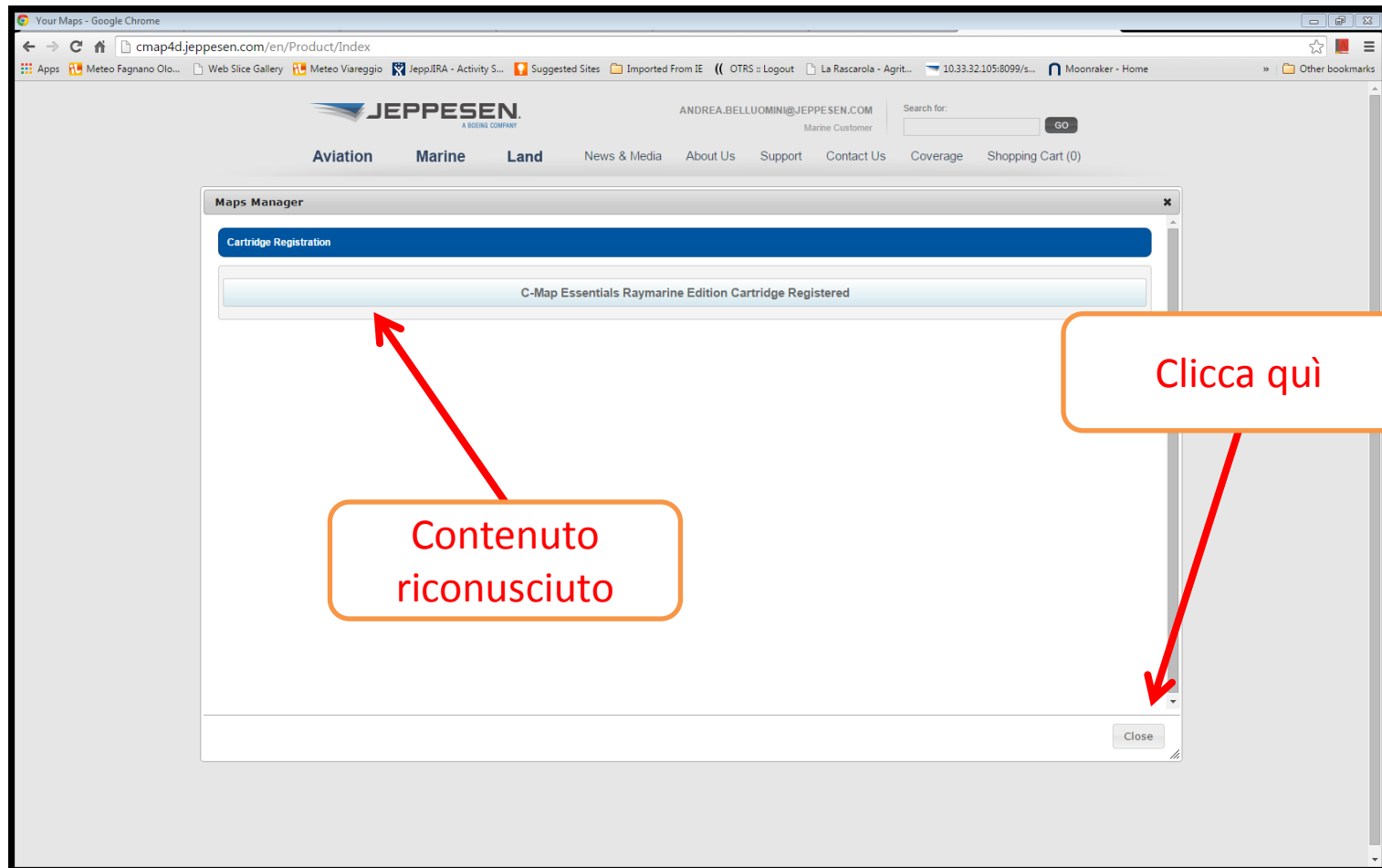
Type	Map code	Description
	EM-D143	VENTIMIGLIA TO GIANNUTRI IS.

Below the table, there are links for `Buy VAD` and `Buy 4D MAX+`. A yellow tooltip box is overlaid on the page with the following text:

Starting Point...
To unlock, update or upgrade, first you have to add your SD content to the Web Store, press this button
Be sure you insert the SD card into your computer reader.

Inside the tooltip, there is a green button labeled `Add SD content`. A red arrow points from a callout box on the right to this button. The callout box contains the text `Clicca qui`. At the bottom of the page, the C-MAP logo is displayed.

Passo 3: contenuto SD



Passo 4: dettagli contenuto SD

store.c-map.com/en/Product

ANDREA.BELLUOMINI@JEPPESEN.COM Coverage Shopping Cart (0)

Marine Customer

Your Account >
Your Maps >
Your Transactions >
Your Devices >
Log Off

Starting Point...
To unlock, update or upgrade, first you have to add your SD content to the Web Store, press this button

Just one step is missing to complete content on the SD card

Be sure you insert the SD card into your computer reader.

To' to write the

Hide this message...

Type	Map code	Description	Device name	Value Added Data	Technology	Update	Upgrade
	EM-D124	VALENCIA	SD	<input type="text"/> 0 of 1 Buy VAD	4D MAX 4D MAX+		
	EM-D012	SARDINIA SOUTH	SD	<input type="text"/> 0 of 1 Buy VAD	4D MAX 4D MAX+ Buy 4D MAX+		Apply to
		Unlock Essentials Map Convert to a free of charge C-Map 4D Local Upgrade with a Premium Discount to a C-Map 4D Wide	SD	No VADs available	ESSENTIALS		

Clicca qui...

Copyright © 2016 C-Map All rights reserved. Privacy Policy Terms of Use Customer Support Help

Passo 4: dettagli contenuto SD

Your Account >

Your Maps >

Your Transactions >

Your Devices >

Log Off

C-MAP ESSENTIALS (locked)

Info

Map details

Description	C-MAP ESSENTIALS (locked)
Type	Cartridge
Content	Base
Release version	36
Release	MAR-2016-002
Vector version	36
Raster version	not available
Technology	C-MAP Essentials Raymarine Edition

Map to unlock

You can unlock and use one of the maps listed below Offer expires in 548 days

☐ EM-R017.36 [MEDITERRANEAN AND BLACK SEA](#)

☐ EN-R019.36 [NORTH AND BALTIC SEAS](#)

☐ EW-R009.36 [ATLANTIC EUROPEAN COASTS](#)

Unlock selected map

Maps not selected will be removed from SD card
After unlocking the C-Map Essentials content you are still entitled to upgrade to C-Map 4D content

Premium Upgrade Options

With this voucher you're eligible to one of offers below Offer expires in 548 days

☐ Convert to a free of charge C-Map 4D Local
Choose one of 4D Local maps from our online store for free

☐ Upgrade with a Premium Discount to a C-Map 4D Wide
Choose one of 4D Wide maps with 40% discount

Get your charts now

Remember that after upgrading to C-Map 4D content the C-Map Essentials content is no longer available

Opz 1: Sblocco
carta Essentials

Opz 2: Local
gratis

Opz 3: sconto
per Wide

Opz 1: sblocco carta Essentials

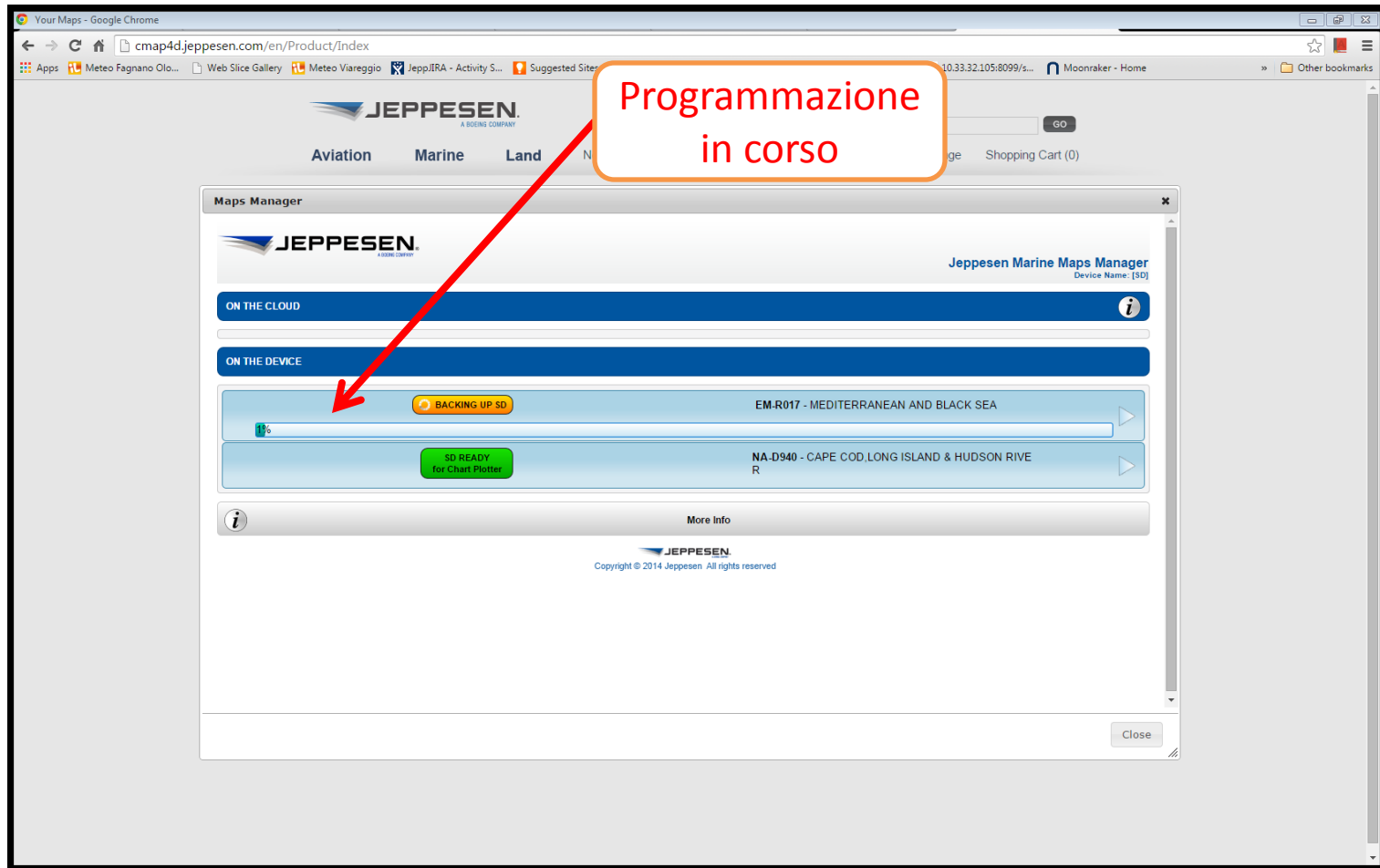
Passo 1

The screenshot shows the Jeppesen Maps Manager web interface. The browser address bar displays 'cmap4d.jeppesen.com/en/Product/Index'. The page header includes the Jeppesen logo, a user email 'ANDREA.BELLUOMINI@JEPPESEN.COM', and a search bar. Navigation tabs for 'Aviation', 'Marine', and 'Land' are visible. The main content area is titled 'Maps Manager' and features a 'Jeppesen Marine Maps Manager' section. Under the 'ON THE CLOUD' heading, a map entry 'EM-R017 - MEDITERRANEAN AND BLACK SEA' is shown with a 'NEW' badge and a 'Write to SD' button. A red arrow points from an external text box to this 'Write to SD' button. Below this, the 'ON THE DEVICE' section shows a map entry 'NA-D940 - CAPE COD, LONG ISLAND & HUDSON RIVER' with a '3D READY for Chart Plotter' badge. At the bottom, there is a 'More Info' link and a 'Close' button.

Clicca qui per programmare la carta

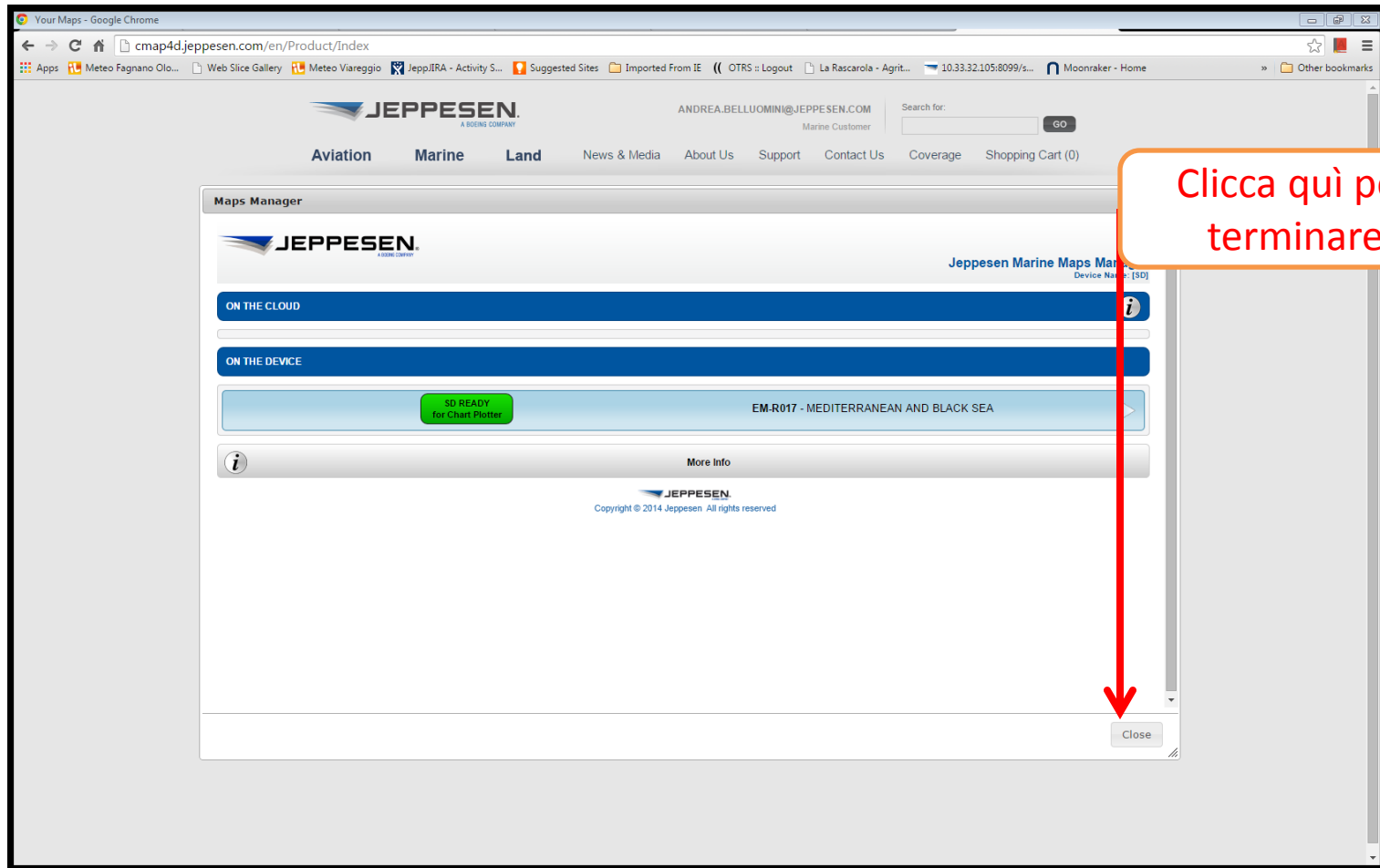
Opz 1: programmazione in corso

Passo 2



Opz 1: programmazione conclusa

Passo 3



Opz 2: Local gratis

Passo 1

Map info - Google Chrome

cmap4d.jepesen.com/en/Product/Info/49974

Customer Support >

Log Off

map details

Code	EM-R017.32
Description	MEDITERRANEAN AND BLACK
Type	Cartridge
Content	Base
Price class	Mega Wide
Release version	32
Release	MAR-2015-001
Vector version	32
Raster version	not available
Technology	C-MAP Essentials Raymarine Edition
Coverage	Map Catalogue

Premium Upgrade Options

With this voucher you're eligible to one of offers below

Offer expires in 516 days

- ☐ Convert to a free of charge C-Map 4D Local
Choose one of 4D Local maps from our online store for free
- ☐ Upgrade with a Premium Discount to a C-Map 4D Wide
Choose one of 4D Wide maps with 40% discount

Get your charts now

Remember that after upgrading to C-Map 4D content the C-Map Essentials content is no longer available

JEPESSEN

Copyright © 2015 Jepsen. All rights reserved. [Site Map](#) | [Privacy Policy](#) | [Terms of Use](#) | [Careers](#) | [Contact Us](#) | [Help](#)

Opz 2: procedere

Passo 2

The screenshot shows a web browser window with the URL cmap4d.jepesen.com/en/Product/Info/49974. The page displays details for a map product with the following information:

map details	
Code	EM-R017.32
Description	MEDITERRANEAN AND BLACK SEA
Type	Cartridge
Content	Base
Price class	Mega Wide
Release version	32
Release	MAR-2015-001
Vector version	32
Raster version	not available
Technology	C-MAP Essentials Raymarine Edition
Coverage	Map Catalogue

Below the details, there is a "Premium Upgrade" section with two options:

- ☒ Convert to C-MAP 4D content
- ☐ Upgrade with a Premium Discount to a C-Map 4D Wide

A confirmation dialog box is displayed in the center of the screen with the following text:

Confirm

Remember that after upgrading to C-Map 4D content the C-Map Essentials content is no longer available

A red arrow points from a text box to the "Proceed" button. The text box contains the text "Clicca su «proceed»".

At the bottom of the page, there is a footer with the text "Copyright © 2015. Jeppesen. All rights reserved. Site Map | Privacy Policy | Terms of Use | Contact Us | Help".

Opz 2: selezione della local

Passo 3

1- Seleziona una carta cliccando sull'area o inserendo il codice

2- dopo la selezione clicca «get»

Select price class: ☒ Local ☐ Wide

Search: Search

Code	Description
EM-D143.37	VENTIMIGLIA TO GIANNUTRI IS.
EM-D142.37	FRANCE MEDITERRANEAN EAST
EM-D141.37	GULF OF LION
EM-D140.37	PENINSULA D'U PONT LA NOUVELLE
EM-D144.37	MARINA DI CASTAGNETO TO ACCIAROLI
EM-D145.37	NAPOLI TO CARIATI
EM-D146.37	SICILY
EM-D147.37	CORSICA AND NORTH SARDINIA
EM-D148.37	SARDINIA

Price: 6146.00- FREE

[Show HQs](#) [Show VADs](#) [Local](#)

GET Close

Copyright © 2016 C-Map All rights reserved. [Privacy Policy](#) | [Terms of Use](#) | [Customer Support](#) | [Help](#)

[Public4Customers] b: 8/2/2016 | v: 2.52.6058.30115 | n: CLOUDPSWEB02

Opz 2: selezione contenuto dati

Passo 4

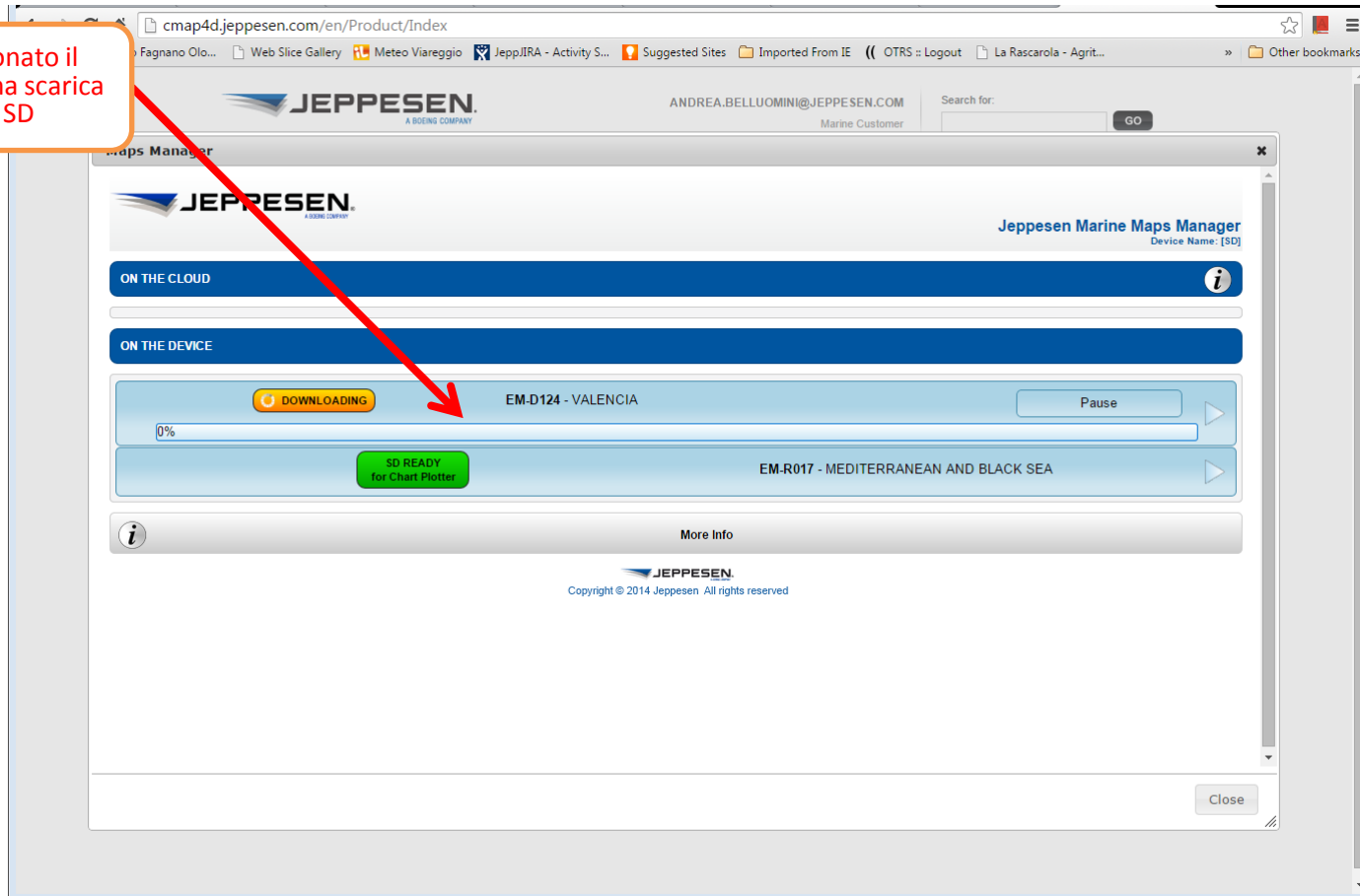
seleziona il contenuto da scaricare: se per DF solo 4D MAX
se per MFD (a,c,e,g series) 4D MAX+

The screenshot shows the 'Jeppesen Marine Maps Manager' web interface. The browser address bar displays 'cmap4d.jeppesen.com/en/Product/Index'. The page header includes the Jeppesen logo, a user email 'ANDREA.BELLUOMINI@JEPPESEN.COM', and a search bar. The main content area is divided into two sections: 'ON THE CLOUD' and 'ON THE DEVICE'. Under 'ON THE CLOUD', there is a card for 'EM-D124 - VALENCIA' with a 'NEW' badge. This card contains two buttons: 'Download 4D MAX' (labeled '2D Vector Maps') and 'Download 4D MAX+' (labeled '2D, 3D, Raster Maps, Satellite'). A red arrow points from the text box on the left to the 'Download 4D MAX+' button. Under 'ON THE DEVICE', there is a card for 'EM-R017 - MEDITERRANEAN AND BLACK SEA' with a green badge that says 'SD READY for Chart Plotter'. At the bottom of the interface, there is a 'More Info' link and a copyright notice: 'Copyright © 2014 Jeppesen. All rights reserved.' A 'Close' button is located in the bottom right corner of the interface.

Opz 2: download

Passo 5

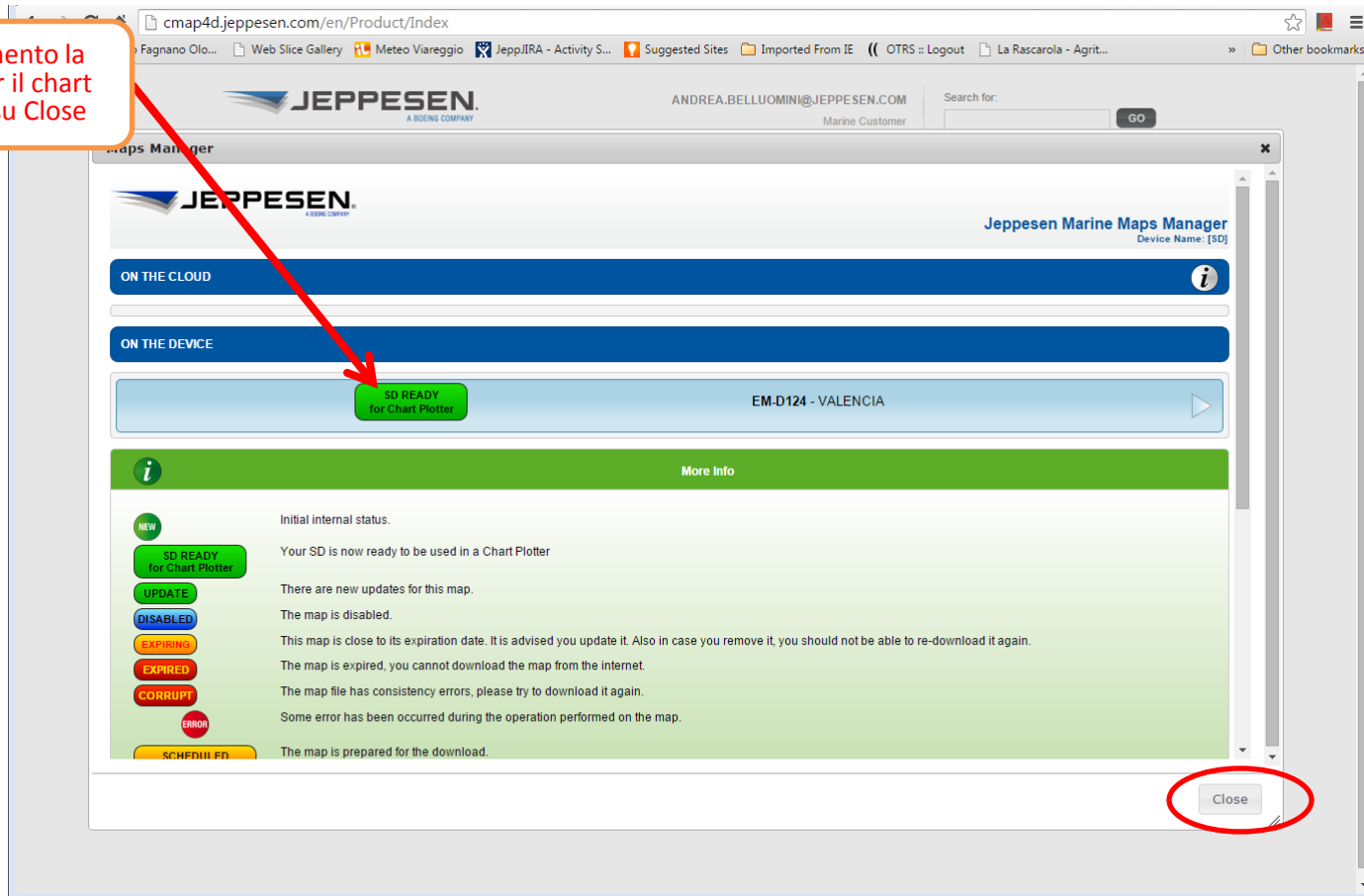
Una volta selezionato il contenuto il sistema scarica la carta sulla SD



Opz 2: carta pronta

Passo 6

Finito lo scaricamento la carta è pronta per il chart plotter. Cliccare su Close



Opz 2: fine del processo

Passo 7

The screenshot shows the Jeppesen website interface. The browser address bar displays `cmap4d.jeppesen.com/en/Product/Index`. The page header includes the Jeppesen logo, the email `ANDREA.BELLUOMINI@JEPPESEN.COM`, and a search bar. The navigation menu contains links for Aviation, Marine, Land, News & Media, About Us, Support, Contact Us, Coverage, and Shopping Cart (0). On the left, a sidebar lists account-related options: Your Account, Your Maps, Your Transactions, Your Devices, Customer Support, and Log Off. The main content area features a table with columns: Type, Map code, Description, Device name, VADs, Technology, Update, and Upgrade. A single row is visible with the map code `EM-D124`, description `VALENCIA`, and device name `SD`. A green button labeled `Add SD content` is positioned above the table. A red-bordered box with the text `Fine del processo: estrarre la SD dal PC` is overlaid on the page. The footer contains copyright information for 2015 Jeppesen and links to Site Map, Privacy Policy, Terms of Use, Careers, and Contact Us.

Jeppesen

ANDREA.BELLUOMINI@JEPPESEN.COM
Marine Customer

Search for: GO

Aviation Marine Land News & Media About Us Support Contact Us Coverage Shopping Cart (0)

Your Account >
Your Maps >
Your Transactions >
Your Devices >
Customer Support >
Log Off

Add SD content

Type	Map code	Description	Device name	VADs	Technology	Update	Upgrade
	EM-D124	VALENCIA	SD	<input type="text"/> 0 of 1 Buy	4D MAX 4D MAX+		Buy

Fine del processo:
estrarre la SD dal PC

Jeppesen

Copyright © 2015 Jeppesen All rights reserved. [Site Map](#) | [Privacy Policy](#) | [Terms of Use](#) | [Careers](#) | [Contact Us](#)

v2.1.0.88[Pub4Customers] [Node 2]

Opz 3: passaggio a Wide

Passo 1

Selezionare l'opz
«Upgrade...» e poi cliccare
su Get Your charts Now

The screenshot shows the C-Map store interface in a Google Chrome browser. The URL is store.c-map.com/en/Product/Info/101835. The page is titled "Map info" and displays details for the "C-MAP ESSENTIALS (locked)" product. The "Map details" section lists the following information:

- Description: C-MAP ESSENTIALS (locked)
- Type: Cartridge
- Content: Base
- Release version: 36
- Release: MAR-2016-002
- Vector version: 36
- Raster version: not available
- Technology: C-MAP Essentials Raymarine Edition

The "Map to unlock" section shows three options:

- ☐ EM-R017.36 [MEDITERRANEAN AND BLACK SEA](#)
- ☐ EN-R019.36 [NORTH AND BALTIC SEAS](#)
- ☐ EW-R009.36 [ATLANTIC EUROPEAN COASTS](#)

A button "Unlock selected map" is present. Below this, a note states: "Maps not selected will be removed from SD card. After unlocking the C-Map Essentials content you are still entitled to upgrade to C-Map 4D content."

The "Premium Upgrade Options" section shows two options:

- ☐ Convert to a free of charge C-Map 4D Local
Choose one of 4D Local maps from our online store for free
- ☒ Upgrade with a Premium Discount to a C-Map 4D Wide
Choose one of 4D Wide maps with 40% discount

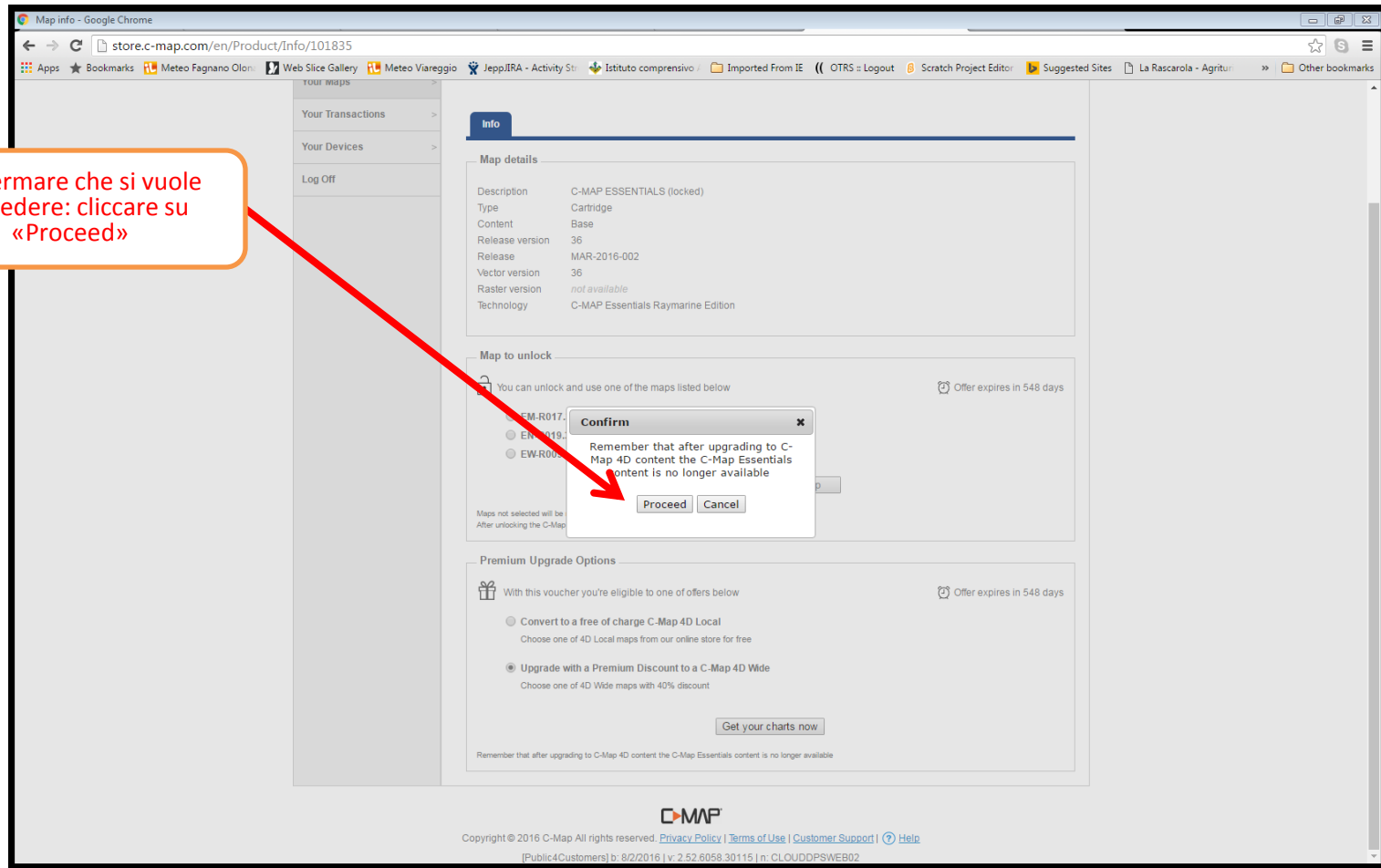
A button "Get your charts now" is present. Below this, a note states: "Remember that after upgrading to C-Map 4D content the C-Map Essentials content is no longer available."

The footer contains the C-MAP logo, copyright information, and links to Privacy Policy, Terms of Use, Customer Support, and Help.

Opz 3: procedere

Passo 2

Confermare che si vuole procedere: cliccare su «Proceed»



Opz 3: selezionare la wide

Passo 3

1- Selezionare la carta di interesse dal catalogo on line o inserire il codice e premere Search

2- Prezzo scontato della Wide selezionata

3- Premere Buy

Country: Italy
Select your map: C-MAP 4D
Select price class: ☐ Local ☒ Wide
Search: AF-D003.37 Search
Code: EM-D076.37
Description: SOUTH-WEST EUROPEAN COASTS
Price Class: Wide
Release: 6/20/2016
Find a store
Price: €243.00 - €145.80
Premium Discount
Show HQs Show VADs
Code Description
AU-D012.37 CAIRNS TO ESPERANCE
AU-D222.37 NEW ZEALAND, CHATHAM I. AND HERMES I.
EM-D076.37 SOUTH-WEST EUROPEAN COASTS
EM-D111.37 EAST MEDITERRANEAN, BLACK CASPIAN SEAS
EN-D068.37 CENTRAL EUROPEAN LAKES
EN-D076.37 BELGIUM INLAND AND RIVER RHEIN
EN-D080.37 GERMANY INLAND

BUY Close

C-MAP
Copyright © 2016 C-Map All rights reserved. Privacy Policy Terms of Use Customer Support Help
[Public4Customers] b: 8/2/2016 | v: 2.52.6058.30115 | n: CLOUDPSWEB02

Ozp 3: conferma

Passo 4

The screenshot shows the C-MAP store interface in a Google Chrome browser. The URL is store.c-map.com/en/Product/info/101835. The page displays a 'Cartridge preview' for the product 'EM-D076.37 SOUTH-WEST EUROPEAN COASTS'. The interface includes a sidebar with navigation links like 'Your Transactions', 'Your Devices', and 'Log'. The main content area shows the product details, including the country (Italy), map type (C-MAP 4D), and price class (Wide). A search bar contains the text 'AF-D003.37'. A 'Confirm' dialog box is overlaid on the map, asking for confirmation to upgrade to 'EM-D076: SOUTH-WEST EUROPEAN COASTS'. The dialog has 'Proceed' and 'Cancel' buttons. A red arrow points from a text box to the 'Confirm' dialog.

Confirmare la scelta:
cliccare su «Confirm»

Cartridge preview

Country: Italy
Select your map: C-MAP 4D
Select price class: ☐ Local ☒ Wide

Search: AF-D003.37

Code: EM-D076.37
Description: SOUTH-WEST EUROPEAN COASTS
Price Class: Wide
Release: 6/20/2016
Price: €242.00 - €145.80
Premium Discount
[Find a store](#)
[Show HCs](#) [Show VAD](#)

Confirm
You will upgrade to:
EM-D076: SOUTH-WEST EUROPEAN COASTS

Code	Description
AU-D012.37	CAIRNS TO ESPERANCE
AU-D222.37	NEW ZEALAND, CHATHAM I. AND Kermadec I.
EM-D076.37	SOUTH-WEST EUROPEAN COASTS
EM-D111.37	EAST MEDITERRANEAN, BLACK CASPIAN SEAS
EN-D068.37	CENTRAL EUROPEAN LAKES
EN-D076.37	BELGIUM INLAND AND RIVER RHEIN
EN-D080.37	GERMANY INLAND

Copyright © 2016 C-Map All rights reserved. [Privacy Policy](#) | [Terms of Use](#) | [Customer Support](#) | [Help](#)
(Public4Customers) b: 8/2/2016 l: 2.52.6058 301115 l: CLCUDPSWEB02

Opz 3: fare il checkout

Passo 5

Shopping Cart - Google Chrome

store.c-map.com/en/Basket

Apps ★ Bookmarks 📄 Meteo Fagnano Olona 📄 Web Slice Gallery 📄 Meteo Viareggio 📄 Jepp.JIRA - Activity Str... 📄 Istituto comprensivo... 📄 Imported From IE 📄 OTRS : Logout 📄 Scratch Project Editor 📄 Suggested Sites 📄 La Rascarola - Agritur... » 📄 Other bookmarks

C-MAP ANDREA.BELLUOMINI@JEPPESEN.COM Coverage Shopping Cart (1)
Marine Customer

You may verify your selected title is compatible with your chart plotter [here](#)

EM-D076.37		Discount: 40%
SOUTH-WEST EUROPEAN COAST S		
Price class: Wide		
Type:	4D MAX	
Product type:	Cartridge	
Options:		
Upgrade from Locked cartridge	€243.00	€145.80 remove
	Premium Discount	

You save €97.20

Total €145.80

All Taxes included

* - Required

Billing info

Country

State/Region *

First Name *

Last Name *

Street *

City *

Zip *

Phone *

Fiscal Code *

Payment Info

[Selling Entity: Jeppesen Italia S.r.l.](#)

Payment Info

☐ Credit card

[Pay online](#)

Riempire le info richieste e cliccare su <<Pay Online>>

Opz 3: pagamento

Passo 6

The screenshot shows the Jeppesen website's Billing page. The browser address bar displays `cmap4d.jeppesen.com/en/Basket/Billing`. The page header includes the Jeppesen logo, the user email `ANDREA.BELLUOMINI@JEPPESEN.COM`, and a search bar. The navigation menu features links for Aviation, Marine, Land, News & Media, About Us, Support, Contact Us, Coverage, and Shopping Cart (1). A left sidebar contains links for Your Account, Your Maps, Your Transactions, Your Devices, Customer Support, and Log Off. The main content area is titled 'Billing' and includes a breadcrumb trail: Shopping Cart > Billing > Payment > Summary. A red asterisk indicates required fields. The form contains the following sections:

- Billing Info:** Fields for First Name, Last Name, Street, City, Zip, Phone, Country (set to Italy), Region, and Fiscal Code.
- Payment Info:** Total price of €145.80 (All Taxes included), a link to the selling entity, and a radio button selected for 'Credit card'.
- Jeppesen Maps Store Password:** A text input field.

Three numbered instructions in orange boxes with red arrows point to the form:

- 1- inserire le informazioni richieste per effettuare il pagamento (points to the Billing Info fields)
- 2- inserire la password usata per registrarsi al sito (points to the Password field)
- 3- Cliccare «Pay online» per effettuare il pagamento (points to the Pay online button)

The footer contains copyright information for 2015 Jeppesen and links to Site Map, Privacy Policy, Terms of Use, Careers, Contact Us, and Help.

Opz 3: selezione contenuto dati

Passo 7

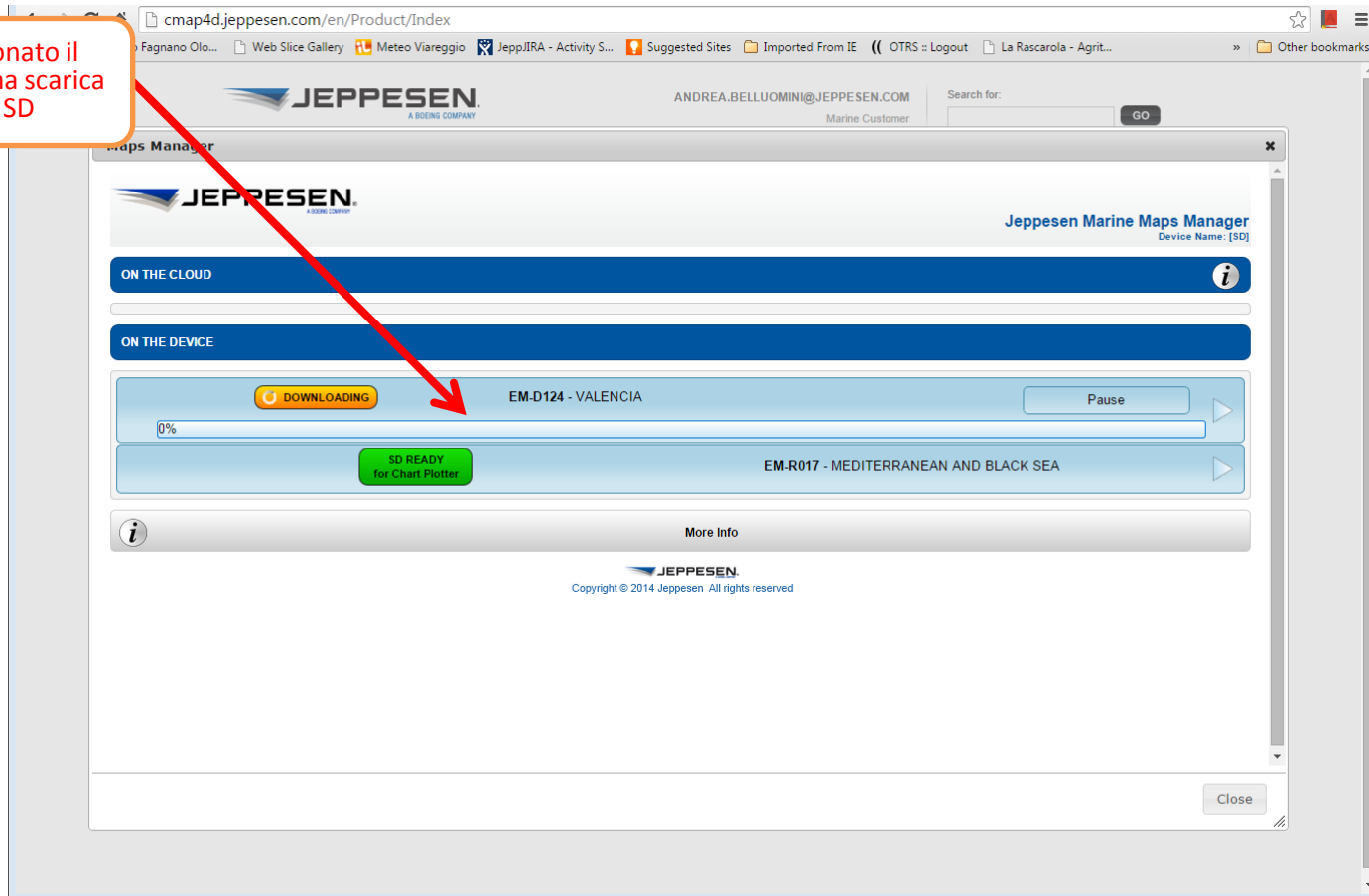
seleziona il contenuto da scaricare: se per DF solo 4D MAX
se per MFD (A,C,E,e G) 4D MAX+

The screenshot shows the 'Jeppesen Marine Maps Manager' web interface. The browser address bar displays 'cmap4d.jeppesen.com/en/Product/Index'. The page header includes the Jeppesen logo, a user email 'ANDREA.BELLUOMINI@JEPPESEN.COM', and a search bar. The main content area is divided into two sections: 'ON THE CLOUD' and 'ON THE DEVICE'. Under 'ON THE CLOUD', there is a card for 'EM-D124 - VALENCIA' with a 'NEW' badge. This card has two buttons: 'Download 4D MAX' (labeled '2D Vector Maps') and 'Download 4D MAX+' (labeled '2D, 3D, Raster Maps, Satellite'). A red arrow points from the text box on the left to the 'Download 4D MAX+' button. Below this, under 'ON THE DEVICE', there is a card for 'EM-R017 - MEDITERRANEAN AND BLACK SEA' with a green 'SD READY for Chart Plotter' badge. At the bottom of the interface, there is a 'More Info' link and a 'Close' button.

Opz 3: download

Passo 8

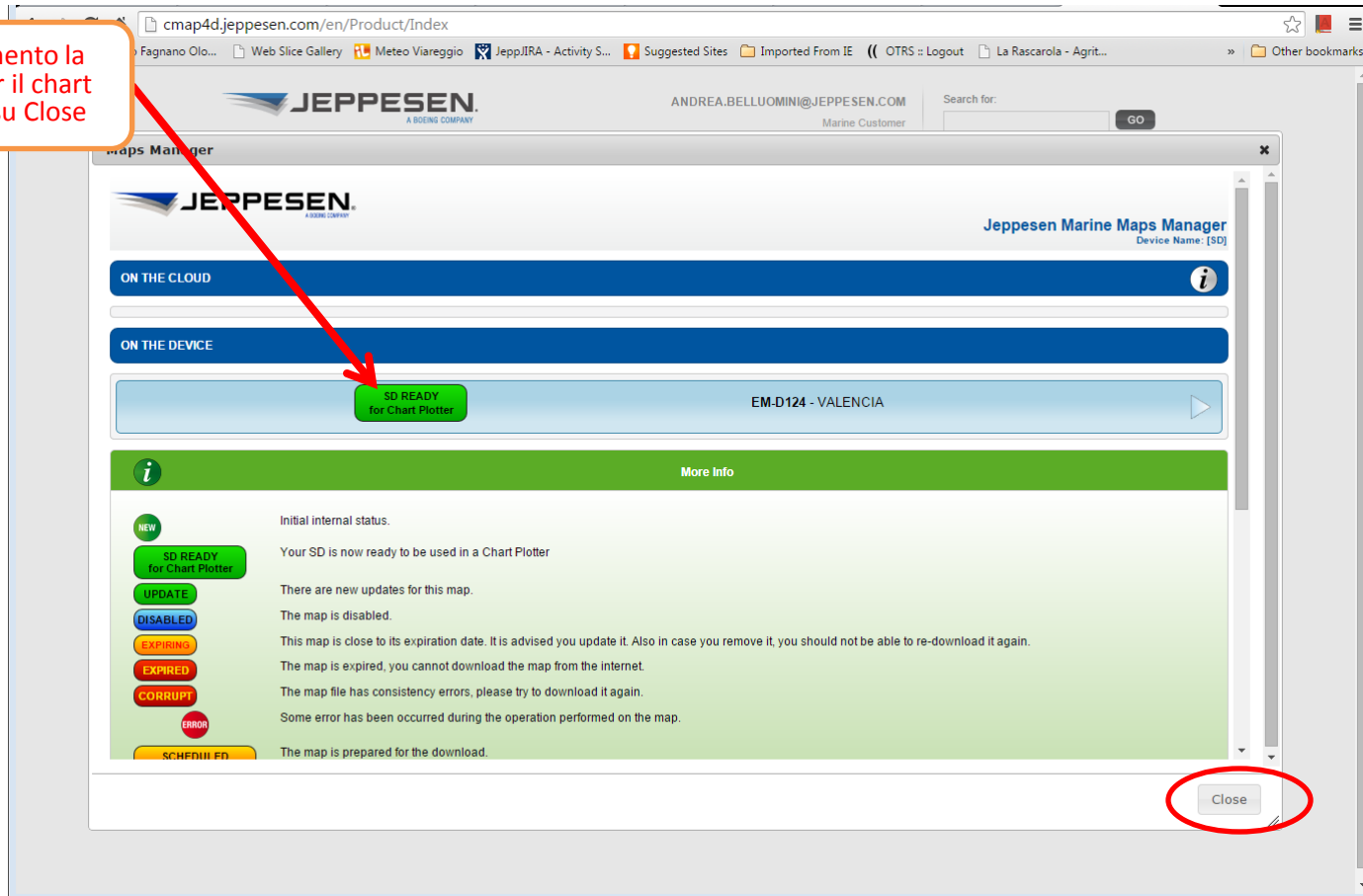
Una volta selezionato il contenuto il sistema scarica la carta sulla SD



Opz 3: carta pronta

Passo 9

Finito lo scaricamento la carta è pronta per il chart plotter. Cliccare su Close



Opz 3: fine del processo

Passo 10

The screenshot shows a web browser window with the URL `cmap4d.jeppesen.com/en/Product/Index`. The page is for a Jeppesen user, ANDREA.BELLUOMINI@JEPPESEN.COM, a Marine Customer. The navigation bar includes links for Aviation, Marine, Land, News & Media, About Us, Support, Contact Us, Coverage, and Shopping Cart (0). A sidebar on the left lists account options: Your Account, Your Maps, Your Transactions, Your Devices, Customer Support, and Log Off. The main content area displays a table with one row of product information:

Type	Map code	Description	Device name	VADs	Technology	Update	Upgrade
	EM-D124	VALENCIA	SD	<input type="text"/> 0 of 1 Buy	4D MAX 4D MAX+		Buy

There is a green button labeled "Add SD content" in the top right of the main content area. A large orange-bordered box with red text is overlaid on the page, stating: "Fine del processo: estrarre la SD dal PC". At the bottom of the page, there is a copyright notice for 2015 Jeppesen and a version number: v2.1.0.88[Pub4Customers] [Node 2].